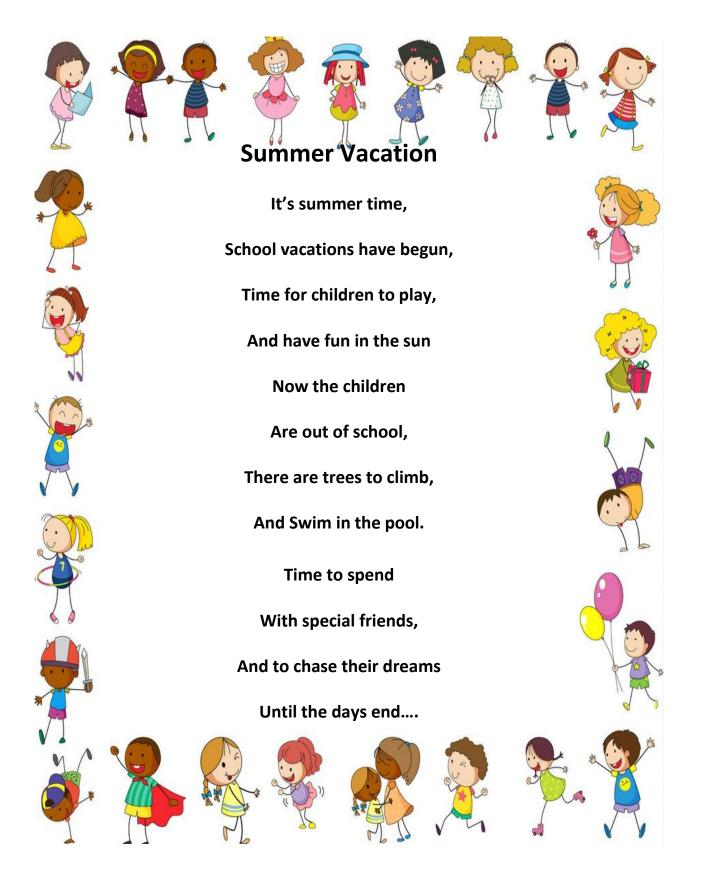


Daly College, Jr. School



Dear Parents,

Greetings from DC !!

It is once again summer time and we are ready for Summer Vacation. We are happy that they all love coming to school. For the next two months, you, their natural guardian will spend the vacation time with them.

As children move up to a higher grade in school, they have a strong desire to be like a grown up sharing responsibilities at home, in their neighbourhood and in school. Giving them opportunities to fulfill this innate need by allocating jobs and chores around the house, which they can do, helps in increasing their confidence and self esteem. Also giving them opportunities to participate in caring for pets, plants and family members makes them feel more as a part of the society that they grow up to live in. Yet the little child in them has to be nurtured by allowing them to play, collect things that fascinate them, build things that are meaningful to them, read books and express themselves in a rather new way for them that is writing. We have suggested a list of activities keeping these needs in mind and as parents we wish that you support them in doing these. Enjoy the holidays!!

Let us share some tips to make this period a fruitful and happy period for them and you.

At this juncture, I would share some time tested tips with you :-

- Have at least two meals together with your children; dining table discussions help to make a strong bond. Teach them the importance and hard work of the farmers and ask them not to waste their food.
- Let them wash their own plates after every meal . Children learn the dignity of labour from such activities.
- Allow them to help you in cooking. Let them chop their own vegetables and make their own fruit salad.

- ◆ Let them help you in setting the table for at least 1 meal.
- ◆ Learn 5 new words in English and list them in a note book everyday.
- Visit 3 neighbours . Know more about them and build a friendship with them.
- Visit grandparents and let your children bond with them. Their love and emotional support is very important for your child. Let them plan a Grandparents' Day out, believe me they will cherish all these memories .Click snaps with them.
- Talk to them about your work / business, let your child understand that you work very hard to support the family.
- Do not miss the local festivals and local market .Celebrate and visit them.(Malwa Festival)
- Gently encourage your child to raise a kitchen garden by planting seeds.
 Knowledge about plants and trees are an integral part of your child's growing up.
- ✤ Share stories about your childhood and your family history.
- Let them make their own bed and put away their toys and books back in their proper places.
- Encourage your child to pursue a hobby.
- Gently remind them to switch –off the lights, the fans and Ac/ Cooler when they are not in use.
- Encourage them to get up early in the morning and enjoy nature, listen to the chirping of the birds, feel the cool breeze and make bird feeders.
- Help them to make any toy / gift item / decorative piece with waste materialbelieve me, they will enjoy this Do It Yourself (DIY) activity.

Learn the poems given for the English and Hindi Choral <u>Recitations . Poems for different classes will also be available</u> <u>on our school website; www.dalycollege.org</u>

*** The School Re-opens on 19th June 2023 ***

Daly College, Jr School English Holiday Homework – Class III

Dear Parents,

Reading allows us to be transported from our own world to another. Between the pages of a book, we can become immersed in the lives of fictional characters and learn about a culture entirely different from our own. We can also learn new words and phrases, experience a range of emotions, and acquire skills and knowledge.

Because of the learning potential, the effects of reading on child development are vast and multiple studies have highlighted its benefits. As such, teachers and parents are in a great position to ensure reading is a key part of children's daily routine. We'll give you some names of the books written by various authors that will enable you to read like a pro and enjoy it thoroughly. There are also a few activities that you could do along with reading. Happy reading friends!!!!

There is no substitute for books in the life of a child.

-May Ellen Chase


SUMMER ACTIVITIES-

ACTIVITY-1

a) Read the following books during your summer break.


b) Write a paragraph about your favourite character from any one of the books that you like the most.

c) You can do the above activity on an A-4 size sheet. You can even illustrate the character, you choose to write about-









ACTIVITY-2

Why not try your hands on with some delicacies? Learn to prepare any dish by using mangoes.

NAME OF THE DISH-

INGREDIENTS-

METHOD-

PICTURE OF THE DISH-		

ACTIVITY -3

Summer is the time to try some nice summer coolers.

- a) Learn to prepare any one summer drink/ cooler, using fresh fruits.
- b) Click a picture with your drink and paste it on an A-4 size paper.

ACTIVITY-4

Learn the poem shared with you. You will recite with your class for 'Choral Recitation', once the school reopens.

HAPPY HOLIDAYS

HAVE A GREAT TIME



Daly College, Jr. School Subject: Hindi Class: III

नाम- ____

विभाग- दिनांक- _____

ग्रीष्मावकाश (गृहकार्य)

*नीचे दी गई वर्ग पहेली में से प्राणियों (जानवरों) के नाम खोजकर लिखिए।

		-	-		
ડ્યુહ	ट	चीं	ती	मो	र
लो		टी	त	र	मु
म	क	ड़ी	र	नी	र
ड़ी	छु	हा	थी		गी
	आ		चि	डि	याँ
म	ग	र	म	qI	छ
ची	ल		छ	तो	ता
ता	म	छ	ली	मै	ना

*दिए गए आधे अक्षरों के दो - दो शब्द लिखिए -

(1) स्स (2) स्त ,	,	
(3) म्म (4) न्य,		
(5) च्छ		
(7) ল্ল (8)		
(9) ड्ड , (10) क्क		

* गद्यांश पढ़कर नीचे दिए गए प्रश्नों के उत्तर लिखिए।

एक चिड़िया थी उसने एक पोटली बना ली और अच्छा या बुरा जो भी उसके साथ होता था वह एक छोटा सा पत्थर उस पोटली में डाल देती थी कुछ ही दिनों में उसकी पोटली बहुत भारी हो गई जिस कारण वह चिड़िया उड़ नहीं पा रही थी । कुछ और दिन बीतने पर उसका चलना फिरना भी मुश्किल हो गया। हम भी अगर पुरानी बातों को भूलकर आने वाले कल की तरफ नहीं बढ़ेंगे तो हम कभी आज का मज़ा नहीं ले पाएँगे।

प्र 1 चिड़िया पोटली में क्या डाल देती थी ?
प्र 2 चिड़िया उड़ क्यों नहीं पा रही थी ?
प्र 3 कुछ और दिन बीतने पर क्या हुआ ?

प्र 4 इस गद्यांश को पढ़कर एक सुंदर चित्र बनाकर रंग भरिए।

*दिए गए चित्र को देखकर 6 से 8 वाक्य लिखिए।

	E C C C C C C C C C C C C C C C C C C C		
*दिए गए शब्दों में सही शब्	द के सामने (🗸) और ग	ालत शब्द के सामने (x) का निश	ान लगाइए।
(क) भालू ()	भालु ()	(ख) क्यों ()	क्यो ()
(ग) मीठाई ()	ਸਿठाई()	(घ) गांव()	गाँव()
(ङ) ऐसा ()	ऐसा()	(च) दुध()	दूध()
(छ) भाइ()	भाई()	(ज) चिड़िया ()	चिड़ीया()
(झ) रवीवार ()	रविवार() (ञ) एनक ()	ऐनक(
(ट) पोधा ()	पौधा()	(ठ) कवि ()	कवी()
* सामूहिक कविता पाठ के	े लिए कविता याद कीजिए	1	

)



HOLIDAY HOMEWORK

MATHEMATICS


Make any two projects from the given options:-

*Beautiful calendar of your birthday month.

*Creative and an innovative ABACUS with any waste material available at home.

*Any colourful board game of your own choice showing mathematical operations .





Light and shadows


A. Choose the correct words from the given word bank and complete the sentences.

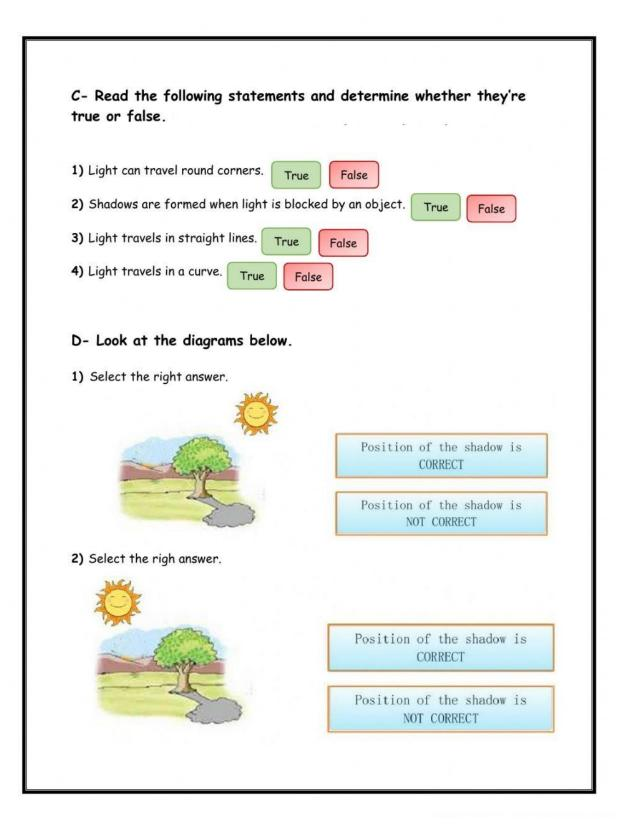
blocked	size	bigger
shape	straight	position

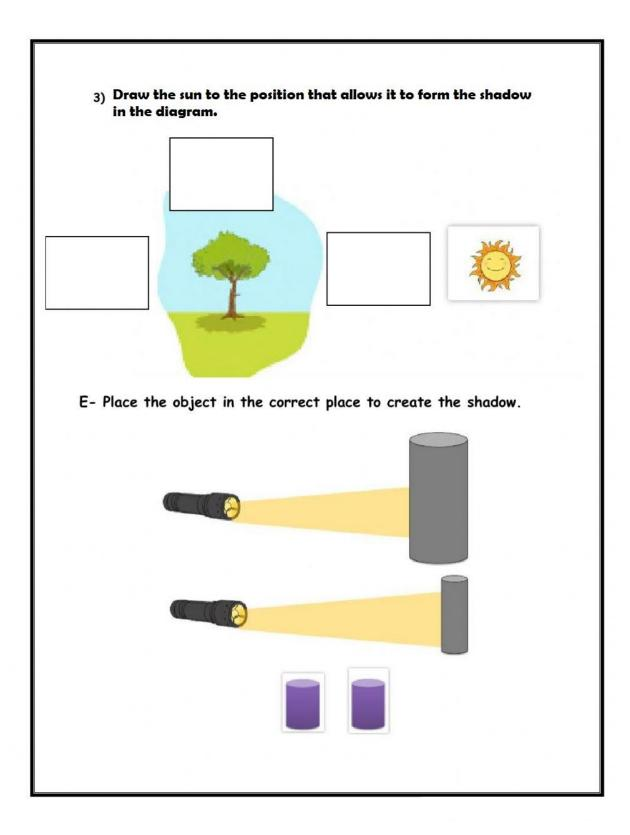
- 1) Light travels in a _____ line.
- 2) Shadows are formed when light is _____ by an object.
- 3) The closer the object is to the light source, the _____ the shadow.
- Shadows can change ______ according to how near or far the object is from the light source.
- 5) Shadows can change their ______ according to where the light is.
- 6) Shadows always have their object's _____ but with no details.

B- Choose the correct position of the sun based on where the

shadow is formed.







Project:

Make a paper mobile hanging using the keywords given below.

Pattern, light, torch, shadow, protect, reflect, sun, natural Source, luminous, volcano, lightning, opaque, translucent, Transparent, mirror, surface, bounce

How to make a paper mobile hanging -

- * Choose any shape or shapes of your choice(according to the topic).
- * Make cut-outs of those shapes on hard colourful sheets.
- * Write the above keywords one on each.
- * Join them using a string, ribbon etc.
- * You can refer to the pictures given.

